

FEATURES

- ±2g to ±200g Dynamic Range
- Self-test Enabled
- Amplified Output, Signal Conditioned
- Gas Damped MEMS Sensors
- Integral Strain Relief
- 4 to 30Vdc Excitation Voltage
- 6000g Shock Protection

APPLICATIONS

- Flight Testing
- Flutter and Nacelle Vibrations
- Structural Testing
- Test and Instrumentation
- Performance Testing
- Transportation

MODEL 4610 ACCELEROMETER

SPECIFICATIONS

- MEMS DC Accelerometer
- Ultra-Stable, DC to 2000Hz Response
- Exceptional Thermal Performance
- <2.0% Total Error Band
- <0.1% Linearity Accuracy
- Self-test Function Included

The Model 4610 is an ultra-stable MEMS DC accelerometer with exceptional performance over a full operating temperature range of -55°C to +125°C. The accelerometers are available in ranges from ±2 to ±200g with a wide bandwidth from DC to 2000Hz. The model 4610 accelerometers incorporate gas damped variable capacitance MEMS sensing element with integral overrange stops for high-g shock protection. The accelerometers are designed for 4 to 30Vdc excitation voltage and include a self-test option.

For a triaxial version, TE Connectivity also offers the model 4630 and 4835A accelerometers.

TEL: 400-822-6658

PERFORMANCE SPECIFICATIONS

All values are typical at +24°C, 80Hz and 12Vdc excitation unless otherwise stated. TE Connectivity reserves the right to update and change these specifications without notice.

Parameters								
DYNAMIC								Notes
Range (g)	±2	±5	±10	±30	±50	±100	±200	
Sensitivity, Differential (mV/g)	1000	400	200	67	40	20	10	±5%
Frequency Response (Hz)	0-250	0-700	0-1000	0-1500	0-1500	0-1500	0-1500	±5%
Frequency Response (Hz)	0-500	0-1000	0-1500	0-2000	0-2000	0-2000	0-2000	±1dB
Non-Linearity (%FSO)	±0.1	±0.1	±0.1	±0.1	±0.1	±0.1	±0.1	
Transverse Sensitivity (%)	<3	<3	<3	<3	<3	<3	<3	<1 Typical
Damping Ratio	0.7	0.7	0.7	0.7	0.7	0.7	0.7	
Shock Limit (g)	6000	6000	6000	6000	6000	6000	6000	
Residual Noise (µV RMS)	360	380	400	440	480	500	500	Passband
Spectral Noise (µg/√Hz)	14	28	45	137	231	464	920	Passband
ELECTRICAL								
Zero Acceleration Output (mV)	±50							Differential
Excitation Voltage (Vdc)	4 to 30							
Excitation Current (mA)	<7							
Common Mode Voltage (Vdc)	1.22							
Full Scale Output (differential)	±2 Vpk (FSO=2V)							
Full Scale Output (single-ended)	+0.22 to 2.22 Vpk (FSO=1V)							
Output Resistance (Ω)	<100							
Insulation Resistance (MΩ)	>100							@100Vdc
Turn On Time (msec)	<100					=		
Ground Isolation	Isolated fr	om Mountir	ng Surface		11	/ DJ		
					スは、し			
ENVIRONMENTAL			4	× 73	12/2			
Thermal Zero Shift (%FSO/°C)	±0.004		111		, ,			Typical
Thermal Sensitivity Shift (%/°C)	±0.008		おみと	17				Typical
Operating Temperature (°C)	-55 to 125	14-16	3X V. /		OIII			
Storage Temperature (°C)	-55 to 125	とんちが			,0			
Humidity (MEMS Sensor and Electronics)	Hermetica	ally Sealed	ng Surface	UD				

PHYSICAL

Humidity (Housing)

Case Material Anodized Aluminum

Cable 5x #30 AWG Conductors PFA Insulated, Braided Shield, TPE Jacket

Epoxy Sealed, IP65

Weight (grams) 8

Mounting 2x #4 or M3 Screws Mounting Torque 6 lb-in (0.7 N-m)

Calibration supplied: CS-FREQ-0100 NIST Traceable Amplitude Calibration from 20Hz to ±5% Frequency Response Limit

Supplied accessories: AC-A02285 2x #4-40 (7/16 inch length) Socket Head Cap Screw and Washer

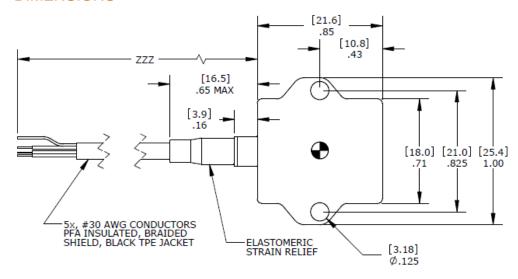
Optional accessories: AC-D02669 Triaxial Mounting Block

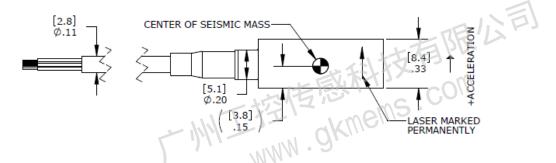
AC-D02744 Adhesive Mounting Adaptor

121 Three Channel DC Differential Amplifier

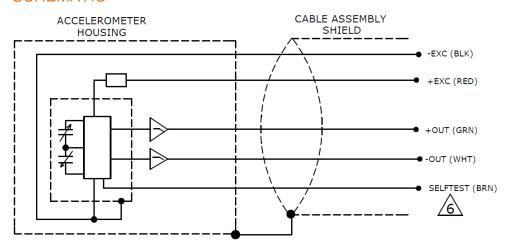
The information in this sheet has been carefully reviewed and is believed to be accurate; however, no responsibility is assumed for inaccuracies. Furthermore, this information does not convey to the purchaser of such devices any license under the patent rights to the manufacturer. TE Connectivity reserves the right to make changes without further notice to any product herein. TE Connectivity makes no warranty, representation or guarantee regarding the suitability of its product for any particular purpose, nor does TE Connectivity assume any liability arising out of the application or use of any product or circuit and specifically disclaims any and all liability, including without limitation consequential or incidental damages. Typical parameters can and do vary in different applications. All operating parameters must be validated for each customer application by customer's technical experts. TE Connectivity does not convey any license under its patent rights nor the rights of others.

DIMENSIONS





SCHEMATIC



BIT: CONNECT TO CIRCUIT GROUND TO PERFORM SELFTEST WHICH PRODUCES A 24Hz, 1g PEAK-TO-PEAK AMPLITUDE, SQUARE WAVE OUTPUT SIGNAL BY MECHANICALLY ACTUATING SENSOR ELEMENT. THE SELF-TEST OUTPUT SIGNAL IS IN ADDITION TO ANY INERTIAL ACCELERATION ACTING ON THE DEVICE DURING SELF-TEST. A ZERO-G ORIENTATION PROVIDES A ±0.5g SELF-TEST OUTPUT SWING AROUND ZERO-G BIAS. AN AC VOLTMETER DISPLAYS A 0.5g-rms EQUIVALENT OUTPUT SHIFT. A SINGLE-ENDED HOOKUP REDUCES THE SELF-TEST OUTPUT BY HALF.

TEL: 400-822-6658

ORDERING INFORMATION

4610	GGG	ZZZ	D
Range 002 = 2g 005 = 5g 010 = 10g 030 = 30g 050 = 50g 100 = 100g 200 = 200g			
Cable length 120 = 120 inches, 10 feet 240 = 240 inches, 20 feet 360 = 360 inches, 30 feet			
480 = 480 inches, 40 feet 600 = 600 inches, 50 feet 197 = 197 inches, 5 meters 394 = 394 inches, 10 meters			
oo i do i mondo, io motoro			

Example; 4610-010-120-D

Model 4610, 10g range, 120inch (10ft) cable length

广州工控传感科技有限公司

电话: 400-822-6658 邮箱: gzgk@foxmail.com 网址: www.gkmems.com

地址:广州市天河区珠江西路15号16层

TEL: 400-822-6658