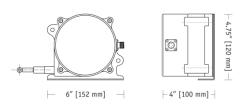




175-inch model shown



The SR1E is rugged, low-cost, high performance string pot built to withstand wet environments and outdoor applications. Designed for construction equipment and factory use, the SR1E is the perfect low-cost solution for OEM and stocking distributors.

At the heart of this sensor is a robust incremental encoder that delivers a linear resolution of 101 pulses per inch. The SR1E ships with an industry standard push-pull encoder driver that can be powered by 5-30 VDC. (Other resolutions and complimentary channels are available, please consult factory). Each sensor ships with a 4-pin, field installable, M12 connector and an additional 13 ft. (4 m) cordset is also available. Just like the rest of our SR1 series, the SR1E is in stock for quick delivery.

SR1E

Cable Actuated Sensor Industrial • Incremental Encoder

Linear Position up to 175 inches (3 meters) 0-125, 0-175 inch Full Stroke Range Options Designed for Outdoor & IP67 environments

In Stock for Quick Delivery!

Specifications

Full Stroke Range, SR1E-125125 inches (3175 mm)Full Stroke Range, SR1E-175175 inches (4445 mm)Output Signalincremental encoderResolution101 ±2 pulses per inch

Accuracy $\pm .1\%$ FS. Repeatability $\pm .05\%$ FS. Input Voltage 5-30 VDC

Input Current

100 mA max., no load

Sensor

incremental encoder

Output Driver Type

push-pull (note: Vin = Vout)

Output Driver Current 20 mA max., source/sink

Maximum Velocity 80 inches (2 meters) per second

Maximum Acceleration10 g (retraction)Measuring Cable Tension23 oz. (6,4 N) ±30%Enclosurepolycarbonate

Eliciosare polycarbonate

 Measuring Cable
 .034-inch dia. nylon-coated stainless

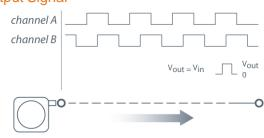
 Electrical Connection
 M12 Connector (mating plug included)

Environmental Suitability NEMA 6, IP67

Operating Temperature -4° to 185° F (-20° to 85° C)

Weight 2.5 lbs. (1.3 Kg)

Output Signal

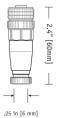


Consult factory for alternate resolution and differential output signals.

Electrical Connection

Field Installable Connector

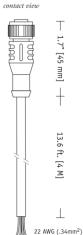




pin	signal
1	530 VDC
2	common
3	channel A
4	channel B

Cord Set Connections

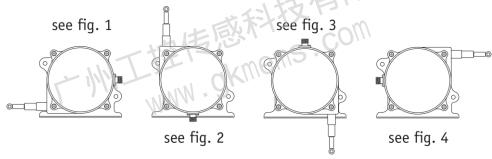




pin	conductor	signal
1	brown	530 VDC
2	white	common
3	blue	channel A
4	black	channel B

cable specifications		
length: wire size: cable material: cable color:	13 ft. (4m) 22 AWG (.34mm ²) PVC gray	

Cable Exit Direction Options



Changing the Cable Exit

Changing Measuring Cable Exit

To change the direction of the measuring cable, remove the 4 mounting bracket screws and rotate bracket to one of four available positions. See figures 1 - 4 on the following pages for mounting dimensions.

Changing Electrical Connector Direction

To change the position of the electrical connector, remove the 4 rear cover screws and carefully separate rear cover from the sensor body.

Rotate the rear cover to desired position being careful to not tangle the wiring harness that runs to the connector.

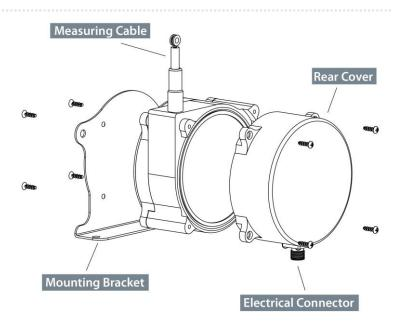


Fig. 1 - Outline Drawing (as shipped)

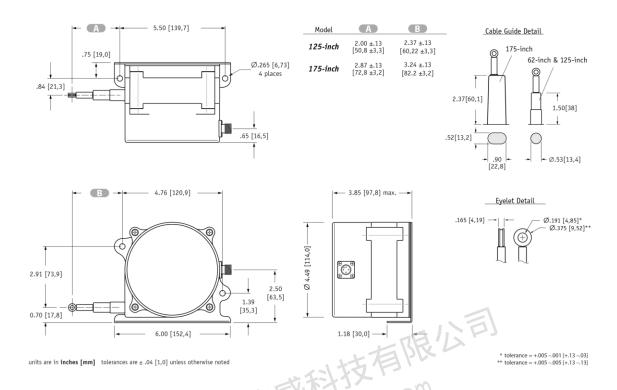


Fig. 2 - "Up" Cable Exit Direction

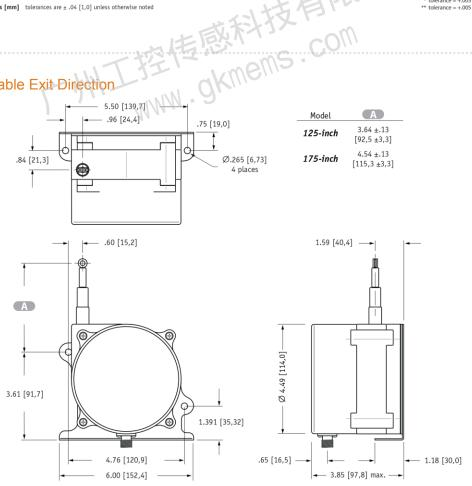
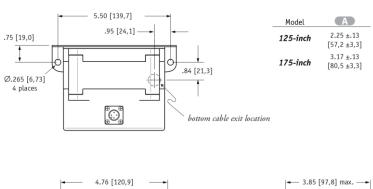


Fig. 3 - "Down" Cable Exit Direction



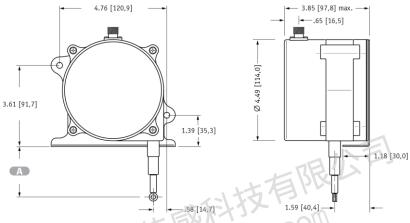
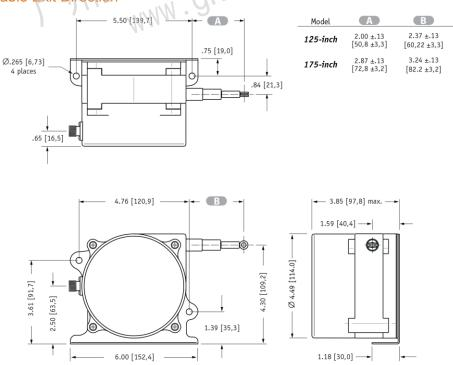


Fig. 4 - "Rear" Cable Exit Direction



units are in inches [mm] $\,$ tolerances are \pm .04 [1,0] unless otherwise noted

Ordering Information



Order No. SR1E-125


125-inch stroke range, incremental encoder output, 4-pin M12 mating plug & mounting bracket included.



Order No.

SR1E-175

175-inch stroke range, incremental encoder output, 4-pin M12 mating plug & mounting bracket included.



9036810-0040

for short-run connections, optional 13-ft cordset with 4-pin M12 mating plug.

广州工控传感科技有限公司

一州工控传感科技有限公司 WWW.gkmems.com 电话: 400-822-6658 邮箱: gzgk@foxmail.com 网址: www.gkmems.com

地址:广州市天河区珠江西路15号16层